



Gigabit Ethernet Micro Switch 6 Port Generation 6



Description

The 6 port GBE Micro Switch Generation 6 constitutes an extension of the Gigabit Ethernet Micro Switch. In addition to the 1000Base-X fiber optic uplink, for linking to the central distributor, this switch has an additional RJ-45 downlink 10/100/1000Base-T.

This additional connection is positioned at the rear of the switch and is also covered after the installation. This additional connection can, amongst other things, be used for cascading other Micro Switches in order to obtain additional connection capacities. The interconnection of two switches via the TP port offers to increase the reliability of the network. If one fiber connection is interrupted the neighbouring switch handles the data traffic via RSTP.

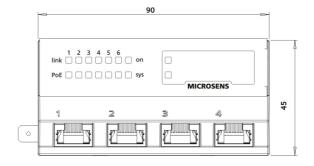
A powerful Linux-OS offers additional services and feature for future use. The use of memory-card shortens maintenance and service windows. Intelligent power management monitors the active current consumption of connected end equipment. The switches are powered by an external 230V AC.

Properties

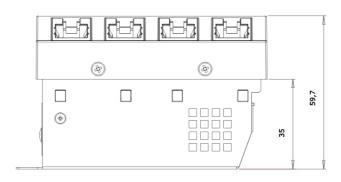
- High performance, full Gigabit Ethernet design
- Energy efficiency by modern chipsets
- RJ-45 downlink-port for hidden connection of Ethernet devices (10/100/1000T)
- Comfortable administration (Web-, Telnet-, SNMPinterface and NMP-Software)
- High security through VLANs, 802.1X, SSH, HTTPS, accounting etc.
- Fast, tool-free mounting by snap-in installation
- Optional SFP-uplink with dual speed 100/1000 Mbps
- MicroSD Memory-Card
- Extension-Port for future use

Dimensions

Horizontal Version

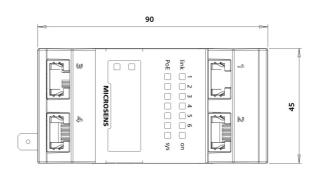




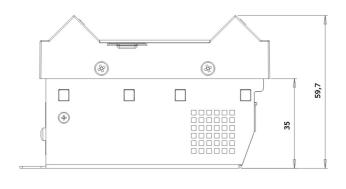


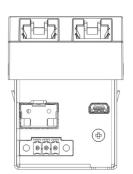


Vertical Version









Specifications

General

Type Gigabit Ethernet Switch Layer

2+, IEEE 802.3 compliant

Performance Store-and-forward, Full wire-

speed, non-blocking on all

ports

MAC-Adresses 8.192 addresses, automatic

learning and aging

Jumbo Frames max. 10,240 bytes

VLANs Tagging IEEE 802.3ac

Priorisation IEEE 802.1p VLAN IDs 0..4095

256 VLANs

Static and dynamic VLAN table

Management CLI: telnet, ssh

Web: http, https

SNMPv1, SNMPv2c, SNMPv3 Microsens NMP-Software

Local Ports (other)

Number of Ports

Type RS-232

Connector Mini USB

Uplink (Fixed Optical Transceiver)

Number of Ports

Type Gigabit Ethernet

> Multimode: 1000Base-SX Single Mode: 1000Base-LX

ST or SC duplex Connector

Fiber Cable Type Multimode: 50 or 62.5/125 μm

Single Mode: 9/125 µm fiber

Distance Multimode: 550 m

Single Mode: 10 km, 20 km

(optional)

actual distance may depend on

fiber performance

Output Optical

Power

Multimode 850nm:

-9,5..-4 dBm

Single Mode 1310nm 10 km:

-9,5..-3 dBm

Single Mode 1310nm 20 km:

-9,5..+3 dBm

Multimode 850nm: Receiver Sensitivity

-18 dBm (max. 0 dBm) Single Mode 1310nm 10 km: -20 dBm (max. -3 dBm) Single Mode 1310nm 20 km:

-23 dBm (max. -3 dBm)

Flow Control Pause frames (IEEE 802.3x),

configurable

Local Ports (Twisted-Pair)

Number of Ports

Type Gigabit Ethernet, triple speed

10/100/1000Base-T

Connector RJ-45 jack, shielded

Twisted-Pair cable, category **Cable Type**

5e, impedance 100 Ohm,

length max. 100 m

Flow Control Pause frames (IEEE 802.3x),

configurable

Pinout Auto MDI/MDI-X, auto polarity

Uplink (Pluggable Transceiver)

Number of Ports 1 (MS440209M-G6 &

MS440219M-G6 only)

Type Fast/Gigabit Ethernet,

100/1000Base-X

SFP-Slot Connector

Flow Control Pause frames (IEEE 802.3x),

configurable

Uplink (Twisted-Pair)

Number of Ports 1 (MS450186M-G6 &

MS450187M-G6 only)

Gigabit Ethernet, **Type**

triple speed 10/100/1000Base-

Connector RJ-45 jack, shielded

Cable Type Twisted-Pair cable, category

5e, impedance 100 Ohm, length max. 100 m

Flow Control Pause frames (IEEE 802.3x),

configurable

Auto MDI/MDI-X, auto polarity **Pinout**

Downlink (Twisted-Pair)

Number of Ports

Type Gigabit Ethernet, triple speed

10/100/1000Base-T

Connector RJ-45 jack, shielded

Cable Type Twisted-Pair cable, category

5e, impedance 100 Ohm,

length max. 100 m

Flow Control Pause frames (IEEE 802.3x),

configurable

Pinout Auto MDI/MDI-X, auto polarity

Control Panel

Reset Button Reset of device, last saved

configuration is reloaded

Config Button Pressed separately: Request

IP-configuration for management agent.

Pressed together with resetbutton: Reset to factory default settings, can be disabled

Environment

Operating 0..40 °C

Temperature

Storage -20..85 °C

Temperature

Relative 10..90%, non condensing

Humidity

Standards Compliance

CE Mark 2004/108/EC (EMC)

2006/95/EG (Low Voltage)

Safety EN 60950-1:2011-1

Electromagnetic

Emission

EN 55022:2011-12

Electromagnetic

Immunity

EN 55024:2011-09

IEEE (Ethernet) 802.3i 10Base-T

802.3u 100Base-T 802.3z 1000Base-X 802.3ab 1000Base-T 802.3az Energy Efficient

Ethernet

802.3x Flow Control 802.3ac VLAN Tagging

802.1AB LLDP

802.1D Spanning Tree 802.1Q Tagged VLANs 802.1p Packet Prioritisation 802.1w Rapid Spanning Tree 802.1X Network Access Control Display

Link Local ports 1 to 4:

blinking: activity

green: authorized/forwarding

orange: blocked red: unauthorized

Status Switch Status (S)

green: device ready

Status uplink (5) downlink (6)

blinking: activity

green: authorized/forwarding

orange: blocked red: unauthorized

Type 14 LEDs

LED-Modes (generally): dynamic: LED display static states and blink when data is

present on a port

static: LED display static states but do not blink with data quiet: Display is reduced to sys and on LED. Port LEDs remain

off

dark: All leds are off

Power Supply (AC)

Input Voltage 195..265 V AC (230 V AC typ.)

50..60 Hz (50 Hz typ.)

Power Consumption Typ. 5.5 W

Connector 3 pin screw clamp, PE/N/

AWG 16

Ground Terminal 6.3 mm flat-pin plug

(PE)

Mechanical

Dimensions 90 mm x 45 mm x 58 mm (1 x

w x d, without connectors)

bevelled edge

Mounting depth 35 mm

Weight 320 g

Housing Color Standard color: pure white

(alternative colors on request)

Reliability

MTBF 100.000 h

Method calculated, MIL-HDBK-217F

RFC

- IPv4:
- RFC 791 (IPv4)
- RFC 826 (ARP)
- RFC 792 (ICMP)
- RFC 2131 (DHCP)
- RFC 2474/3260 (IPv4 DiffServ/IPv6 Traffic Class)
- RFC 4541 (IGMP)

- RFC 2460/2464/3484/3513 (IPv6)
- RFC 2462 (Address Configuration)
- RFC 2463 (ICMPv6)
- RFC 2461 (Neighbor
- Discovery Protocol)
- RFC 3315 (DHCPv6) - RFC 3810/4604 (MLD)
- RFC 4330 (NTP)
- RFC 1155/1156/1157
- (SNMPv1)
- RFC 1901/1905/1906
- (SNMPv2)
- RFC 3411/3412/3584
- (SNMPv3)
- RFC 2574/3414 (USM)
- RFC 2575/3415 (VACM)
- RFC 2865 (RADIUS)
- RFC 2866 (Accounting)
- RFC 2868 (Tunnel Attributes)
- RFC 5424 (Syslog)

Additional Features

Software

- Dual Stack IPv4/IPv6
- Port Monitor
- CDP v1, v2

Packaging

Standard 1x Micro Switch

1x MicroSD Card (extra part-

no.)

1x Grounding-cable 1x Power-plug

1x Quick Installation Guide 1x Set piktogramm-labels

Bulk 20x Micro Switch

20x MicroSD Card (extra part-

no.)

20x Grounding-cable 20x Power-plug

1x Quick Installation Guide 20x Set piktogramm-labels

Order Information

Description	Article Number
Horizontal Mounting	
GBE Installation Switch $4x10/100/1000Base-TX + PoE/PoE+$, Uplink: $1x1000Base-SX$, ST Multimode $850nm$, Downlink: $1x10/100/1000Base-TX$, horizontal version, int. $230VDC$ power supply	MS440200M-G6
GBE Installation Switch $4\times10/100/1000$ Base-TX + PoE/PoE+, Uplink: 1×1000 Base-SX, SC Multimode 850nm, Downlink: $1\times10/100/1000$ Base-TX, horizontal version, int. 230VDC power supply	MS440201M-G6
GBE Installation Switch $4x10/100/1000Base-TX + PoE/PoE+$, Uplink: $1x1000Base-LX$, SC Single mode 1310 nm, Downlink: $1x10/100/1000Base-TX$, horizontal version, int. 230VDC power supply	MS440202M-G6
GBE Installation Switch $4x10/100/1000Base-TX + PoE/PoE+$, Uplink: $1x1000Base-LX$, ST Single mode 1310 nm, Downlink: $1x10/100/1000Base-TX$, horizontal version, int. 230VDC power supply	MS440203M-G6
GBE Installation Switch $4x10/100/1000Base-T + PoE/PoE+$, Uplink: $1x 100/1000Base-X SFP Port$, Downlink: $1x10/100/1000Base-TX$, horizontal version, int. 230VDC power supply	MS440209M-G6
GBE Installation Switch $4x10/100/1000Base-TX + PoE/PoE+$, Uplink: $1x10/100/1000Base-TX$, Downlink: $1x10/100/1000Base-TX$, horizontal version, int. 230 VDC power supply	MS450186M-G6
Vertical Mounting	
GBE Installation Switch 4x10/100/1000Base-T + PoE/PoE+, Uplink: 1x1000Base-SX, ST Multimode 850nm, Downlink: 1x10/100/1000Base-T, vertical version	MS440210M-G6
GBE Installation Switch 4x10/100/1000Base-T + PoE/PoE+, Uplink: 1x1000Base-SX, SC Multimode 850 nm, Downlink: 1x10/100/1000Base-T, vertical version	MS440211M-G6
GBE Installation Switch 4x10/100/1000Base-T + PoE/PoE+, Uplink: 1x1000Base-LX, SC Single mode 1310 nm, Downlink: 1x10/100/1000Base-T, vertical version	MS440212M-G6
GBE Installation Switch 4x10/100/1000Base-TX + PoE/PoE+, Uplink: 1x1000Base-SX, ST Single mode 1310 nm, Downlink: 1x10/100/1000Base-TX, vertical version	MS440213M-G6
GBE Installation Switch $4x10/100/1000Base-T + PoE/PoE+$, Uplink: $1x1000Base-SX,1x1000Base-X SFP Port$, Downlink: $1x10/100/1000Base-T$, vertical version	MS440219M-G6
GBE Installation Switch $4x10/100/1000Base-TX + PoE/PoE+$, Uplink: $1x10/100/1000Base-TX$, Downlink: $1x10/100/1000Base-TX$, vertical version, 230 VDC power supply	MS450187M-G6

Accessories

Description	Article Number
Micro Storage Media Card 4GB for MICROSENS G6-Switches, incl. Firmware, -25+85°C	MS140894X-4G
Labeling-Sheet (DIN-A4) with 80 labels for G6-Switches, suitable for laser-printers, perforated, 10 sheets per sheet. Form generaotr by NMP-Software	MS140005
Mounting set or Ackermann sub floor tanks, triple box with covers, suitable for 45x45 micro switch	MS140027
Mounting set for cable trunks, frame S99 + MS mounting plate, suitable for $45x45$ micr switch	o MS140029
Universal installation kit for cable ducts with C-profile, incl. masking frame	MS140040BR
SFP Gigabit Ethernet Transceiver 1000Base-SX, Multimode 850nm, digital Diagnostics, exten. temprange: -4085°C	MS100200DX
SFP Gigabit Ethernet Transceiver 1000Base-LX, Single Mode 1310nm, digital Diagnostics -4085°C	, MS100210DX
SFP Fast Ethernet Transceiver 100Base-FX, Multimode 1310nm, digital Diagnostics, - 4085°C	MS100190DX
SFP Fast Ethernet Transceiver 100Base-FX, Monomode 1310nm, digital Diagnostics, -4085°C	MS100191DX
nmp Professional - MICROSENS Network Management Platform - java software and one year update license	MS200160-1
nmp Standard - MICROSENS Network Management Platform - java software and one year update license	MS200162-1
NMP Server - management software with 1 year update licence, incl. 5 clients	MS200164-1

This document in whole or in part may not be duplicated, reproduced, stored or retransmitted without prior written permission of MICROSENS GmbH & Co. KG. All information in this document is provided 'as is' and subject to change without notice. MICROSENS GmbH & Co. KG disclaims any liability for the correctness, completeness or quality of the information provided, fitness for a particular purpose or consecutive damage. MICROSENS is a trademark of MICROSENS GmbH & Co. KG. Any product names mentioned herein may be trademarks and/or registered trademarks of their respective companies.

© 2013.11.04 MICROSENS GmbH & Co. KG - 59067 Hamm/Germany - Tel. +49 2381 9452-0 - www.microsens.com